





59<sup>th</sup> Croatian & 19<sup>th</sup> International Symposium on Agriculture | 11 – 17 February 2024 | Dubrovnik | Croatia

## Spatial and temporal variability of soil compaction on different conservation tillage treatments

Danijel Jug, Irena Jug, Boris Đurđević, Edward Wilczewski, Vesna Vukadinović, Bojana Brozović, Vladimír Smutný, Monika Marković, Antonija Kojić

<sup>1</sup>Faculty of Agrobiotechnical Sciences Osijek, University of Josip Juraj Strossmayer in Osijek, Vladimira Preloga 1, Osijek, Croatia (<u>djug@fazos.hr</u>) <sup>2</sup>Faculty of Agriculture and Biotechnology, Bydgoszcz University of Science and Technology, Prof. S. Kaliskiego 7, 85-796 Bydgoszcz, Poland <sup>3</sup>Mendel University in Brno, Faculty of AgriSciences, Zemědělská 1, 613 00 Brno, Czech Republic

## Introduction

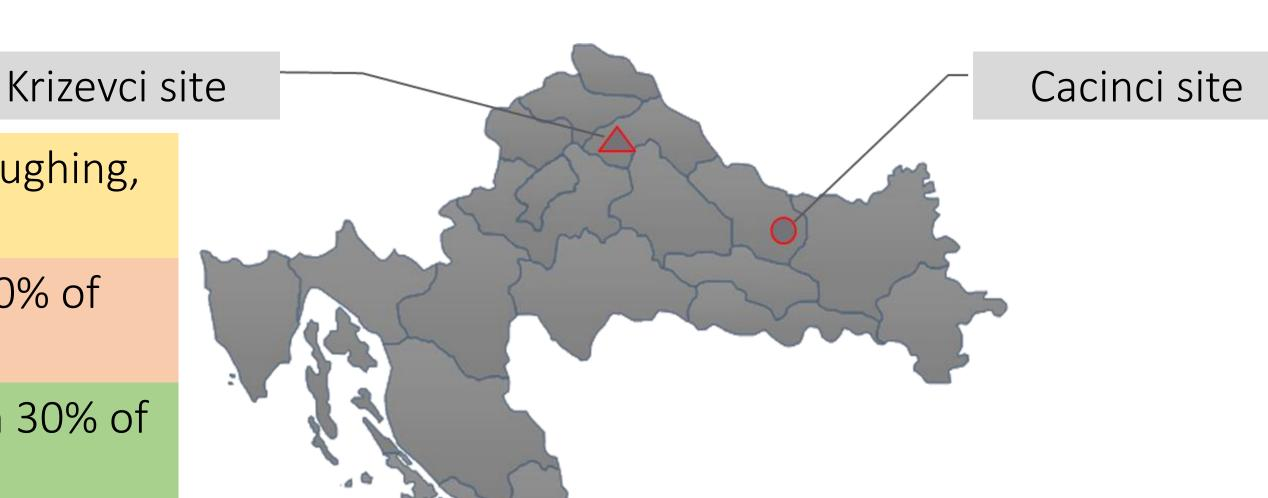
Measuring of penetration resistance is known as one of the best, and also one of the fastest visible indicator of soil compaction.

## Material and methods

Standard (conventional) tillage deep mouldboard ploughing, up to 30 cm

CTD Conservation tillage deep (chiseling with minimum 30% of surface covered with plant residues), up to 30 cm

CTS Conservation tillage shallow (chiseling with minimum 30% of surface covered with plant residues), up to 10 cm

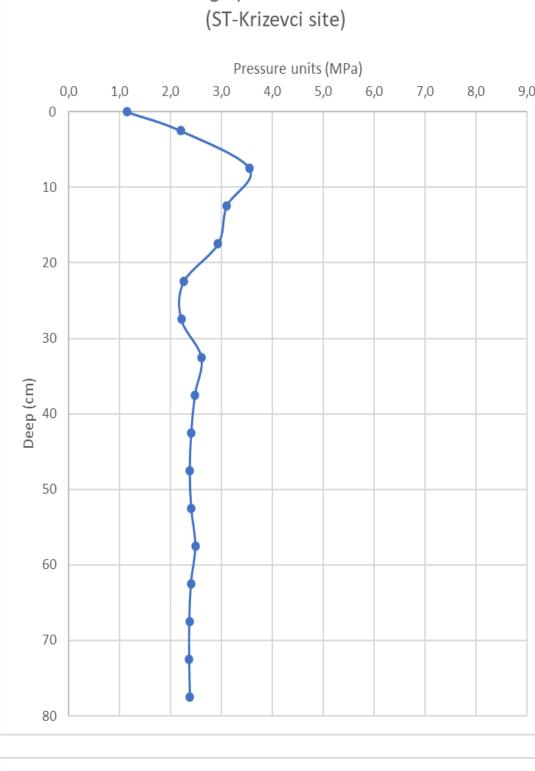


Grown crops (same on both sites) were as follows: maize (2021), soybean (2022), winter wheat (2022/2023), and soybean as a second crop after winter wheat (2023). Penetration resistance measurement was performed three times per vegetation year (beginning, middle, and end of vegetation). The penetration resistance was measured according to geolocated square

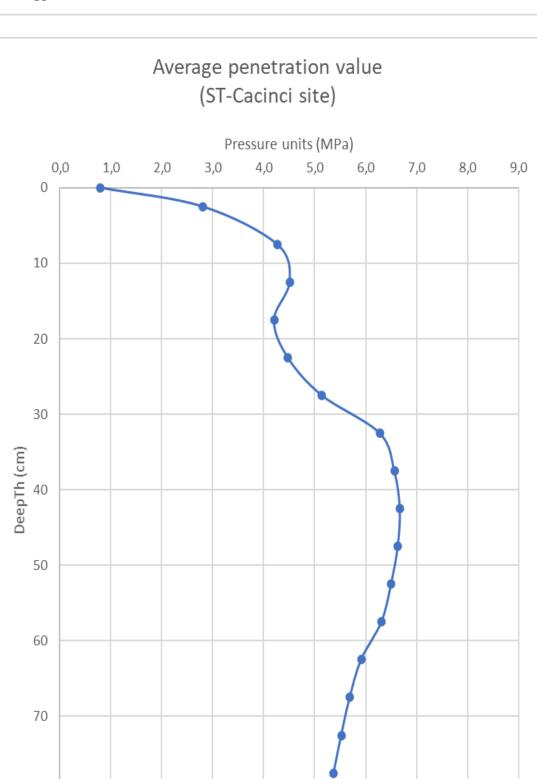
grid design.

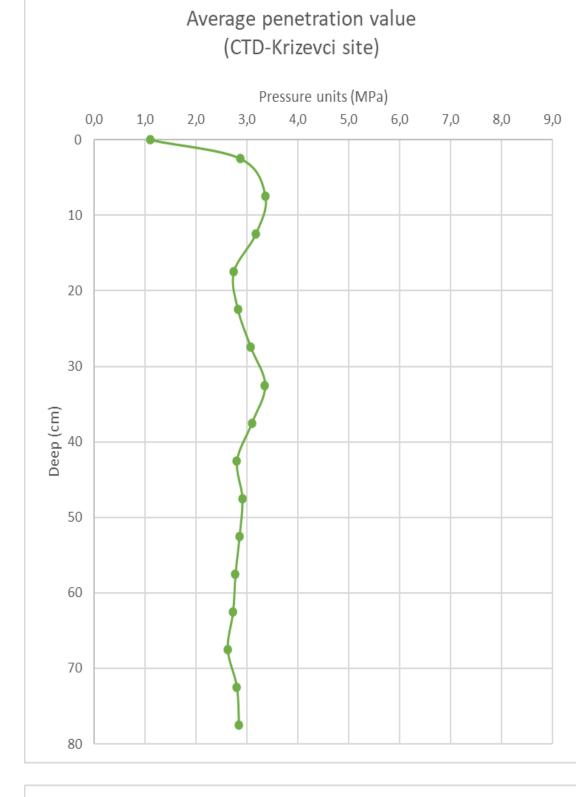
Results (after third year of experiment) The values of penetration resistance found in the soil roughly ranged from 1.0 up to 10.0 MPa. These high variations depend on a few factors, but primarily on tillage treatments and soil physical status (basically soil

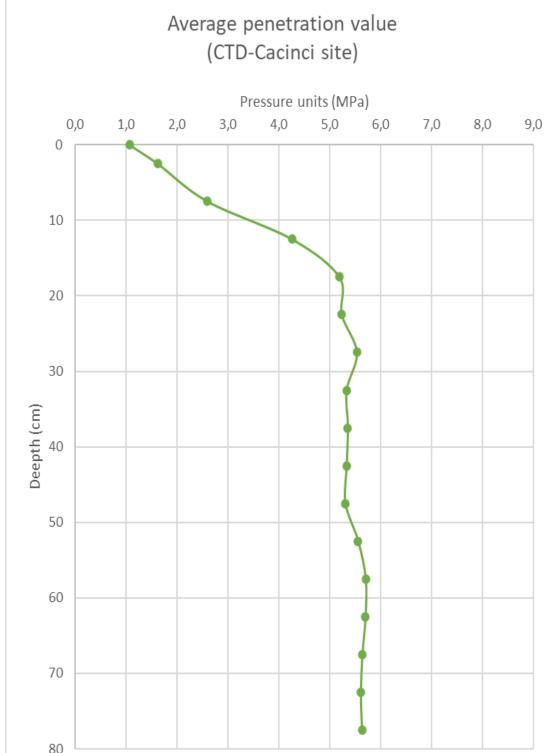
moisture).

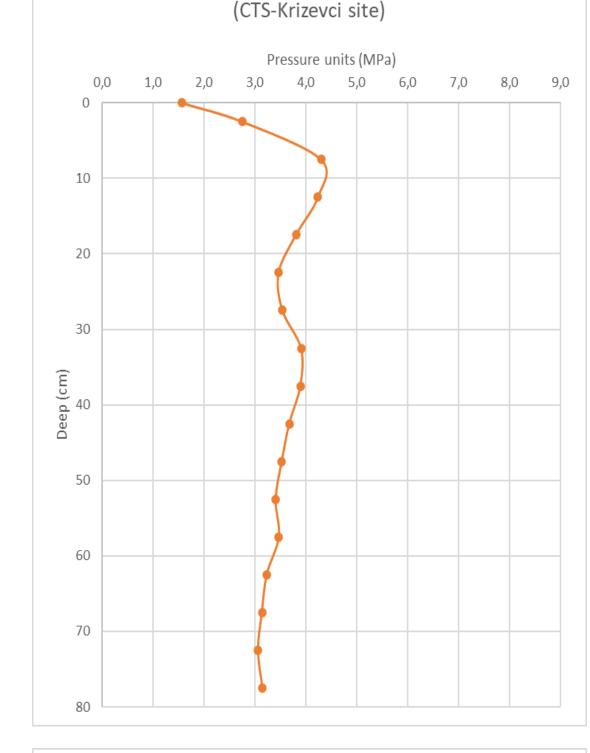


Average penetration value

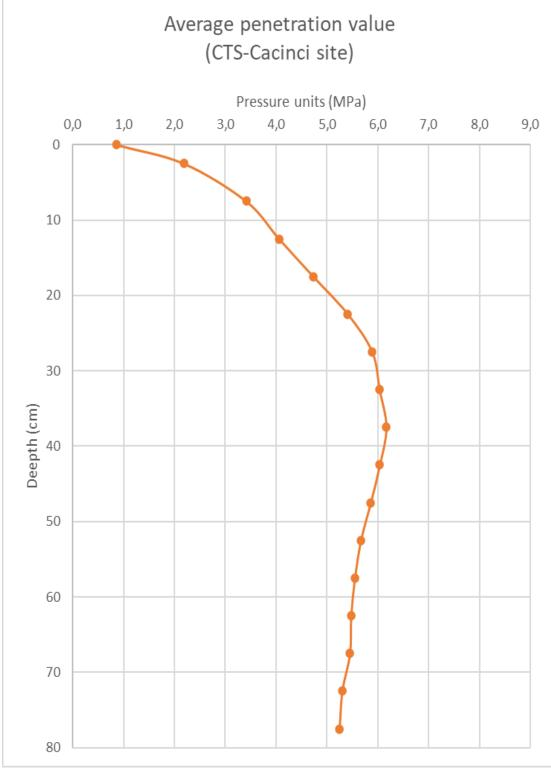








Average penetration value



(after third year of experiment) Penetration resistance increased with the depth. Penetration resistance is inversely proportional to conservation level (as crop residues on soil surface increase, penetration resistance decreases).

Conclusion

Acknowledgements: This work has been fully supported by Croatian Science Foundation under the project "Assessment of conservation soil tillage as advanced methods for crop production and prevention of soil degradation – ACTIVEsoil" (IP-2020-02-2647)